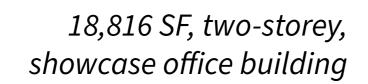


HEAVY MANUFACTURING

2308 8 Street I FACILITY



For Lease

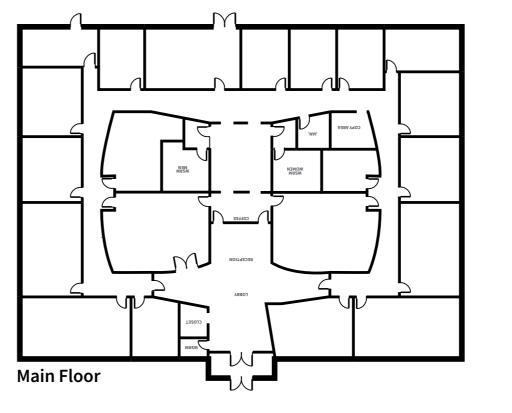
OFFICE BUILDING DETAILS

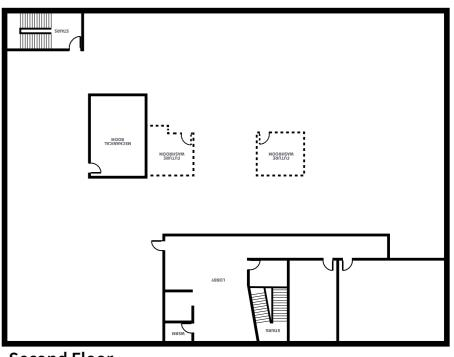
- Mix of executive offices, perimeter private and shared offices, and open work spaces on both floors
- Well appointed boardrooms and meeting rooms
- Main floor reception area

- Ample natural light from large windows
- Employee lunch room areas on both floors plus hardscaped exterior employee lounge area at rear of building
- Many areas include built-in millwork

2nd Floor Now Available

- Single passenger elevator
- Ample surface parking
- Irrigated lawn and green space
- Built in 1997 with a renovation in 2005





Second Floor



For Lease

20,000 SF fabrication bay with 1.4 acres available

FABRICATION FACILITIES DETAILS

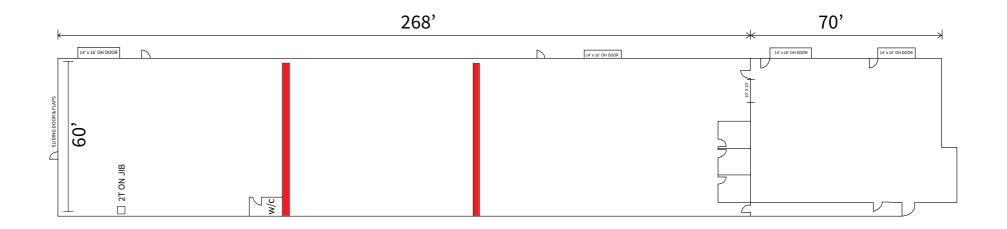
Available January 01 2023

- Building Area: 76,000 square feet
- Loading:
- Oversized gantry doors on East and West ends
- Multiple grade loading doors
- HVAC: Boilers, in-floor heat, and engineered air

Lighting: LED

- Drainage: Trench drains and sumps
- Power: 2000 amp, 600 volt (TBC)
- Cranes:
- (1) 25-ton, (3) 20-ton, and (6) 10-ton bridge cranes
- (7) 2-ton jib cranes
- Year Built: 2006

• Other: Welding stations with exhaust; natural gas, oxygen, argon, and compressed air throughout; paint facility and blast shop



For Lease

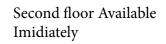
26,382 SF of leasable space available

OFFICE/WAREHOUSE DETAILS

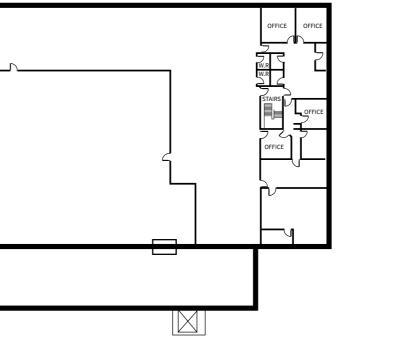
Available Immediately

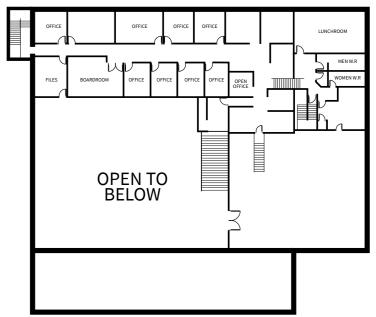
- Building Area: 26,382 square feet
- Loading: (5) grade loading doors
- Wash Bay: Drive-thru, trench drain, metal halide lighting, with Landa pressure washing unit
- Year Built: 1997; renovated in 2005
- HVAC:
- Radiant tube heating
- Forced air in office area
- Makeup air unit

- Lighting: LED
- Sprinklered: Yes
- Power: 400 amp, 600 volt (TBC)



Second Floor





Main Floor

Fabrication Facility



Office Building

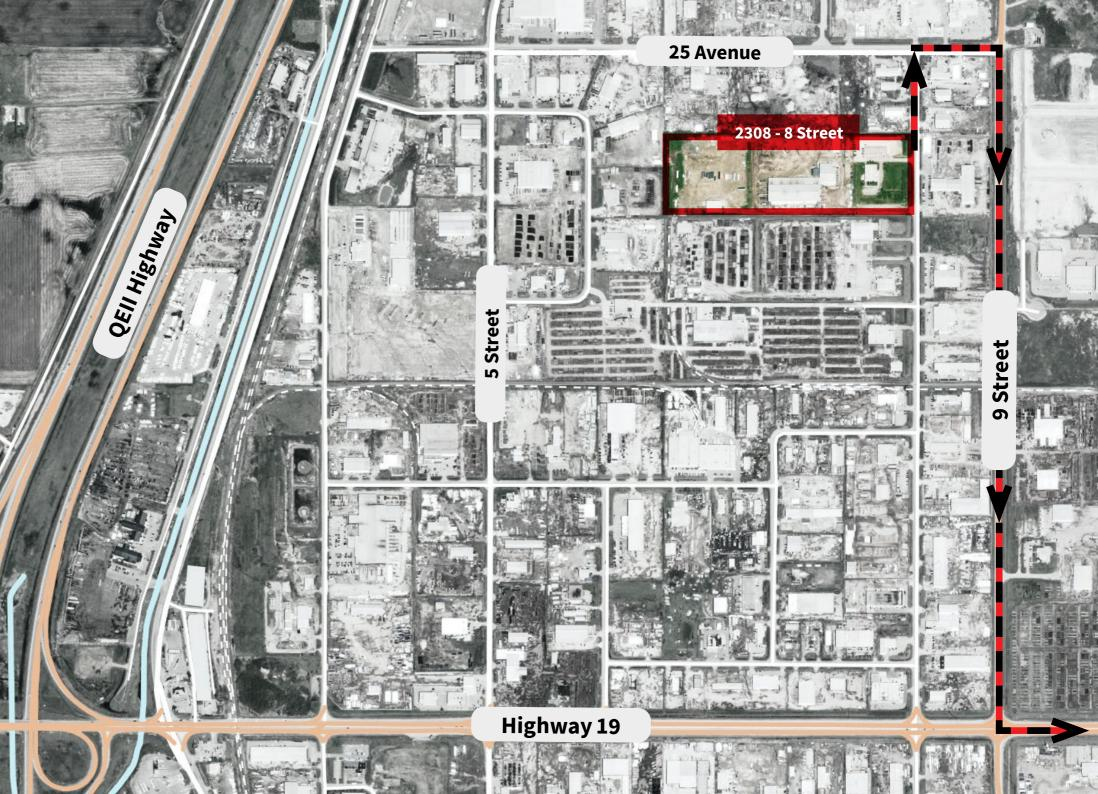




A great opportunity...

- 9,600 sf shop with 1.6 acres, plus 20,000 sf fabrication bay with 1.4 acres available
- Up to 9,632 sf of office available
- Can be leased separately
- Two 10 ton bridges each with two 5 ton hoists (28' under hook), 52' clear span in fabrication bay
- CP rail spur (can be activated)
- Up to 10" of gravel over geotextile in yard

Unobstructed access to the High Load Corridor







Darryl McGavigan

Senior Vice President +1 780 328 0064 darryl.mcgavigan@jjll.com

JLL Edmonton Industrial Suite 2101 TD Tower 10088 102 Ave. NW Edmonton, AB, T5J 2Z1

DISCLAIMER: Although information has been obtained from sources deemed reliable, neither Owner nor JLL makes any guarantees, warranties or representations, express or implied, as to the completeness or accuracy as to the information contained herein. Any projections, opinions, assumptions or estimates used are for example only. There may be differences between projected and actual results, and those differences may be material. The Property may be withdrawn without notice. Neither Owner nor JLL accepts any liability for any loss or damage suffered by any party resulting from reliance on this information. If the recipient of this information has signed a confidentiality agreement regarding this matter, this information is subject to the terms of that agreement. ©2022. Jones Lang LaSalle IP, Inc. All rights reserved.

